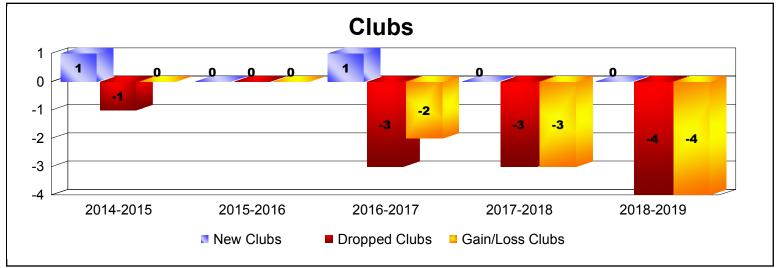
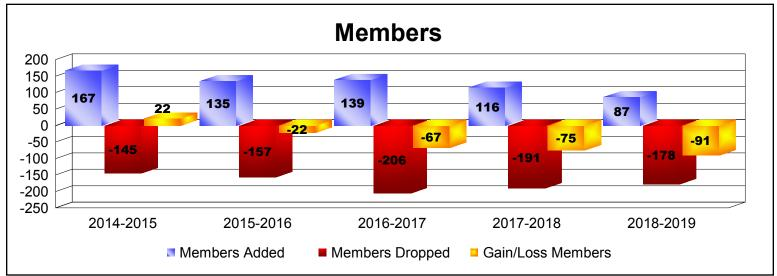
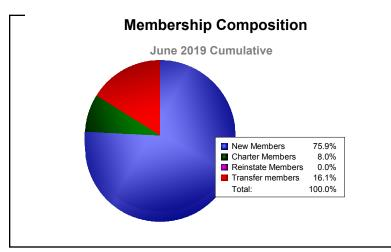
District 107 E

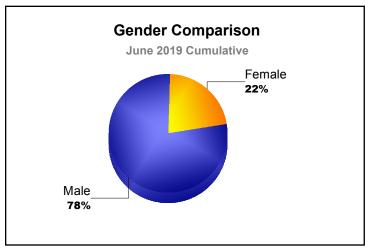
As of June 2019 Cumulative

Year	New Clubs	Dropped Clubs	Gain/ Loss Clubs	New Members	Charter Members	Reinstate Members	Transfer Members	Total Member Added	Total Members Dropped	Gain/ Loss Members
2014-2015	1	-1	0	138	26	1	2	167	-145	22
2015-2016	0	0	0	129	1	1	4	135	-157	-22
2016-2017	1	-3	-2	107	24	0	8	139	-206	-67
2017-2018	0	-3	-3	86	14	1	15	116	-191	-75
2018-2019	0	-4	-4	66	7	0	14	87	-178	-91
Average	0	-2	-2	105	14	1	9	129	-175	-47









MBR0065 Page 1 of 1 10/3/2019 3:08:06PM